Household Garbage Collection Procedures at Individual Homes

Isshikidai Area

How to dispose of your household garbage

OAll household garbage must be placed in a transparent or semi-transparent trash bag, properly sorted, and securely tied.

OHousehold garbage must be placed at the area of your property as described in the below diagram no later than 8:30 a.m. on the scheduled collection day.

OWhen placing household garbage, always cover it with net or plastic covering in order to prevent unnecessary scattering by wild birds and animals.

=House =A	rea to place garbage.	
		1 .
•		
Public Road	Public Road	Public Road
☆ Typical setting	☆A house with private passage way.	☆Houses located in a same private property
Public Road		
	Public R	oad

 \bigstar House located above or below the public road.

• Type of household garbage designated for collection at individual homes and its pick-up schedule \blacklozenge



Every Tuesdays & Fridays

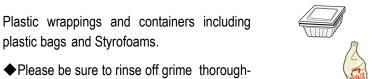
COMBUSTIBLE (ONLY NON-RECYCLABLES)

Leather items; paper scraps (tissue paper, paper towels, disposable diapers and other paper goods not suitable for recycling); kitchen scraps (must be drained completely).

◆Please help reduce waste! Home composting kit is available for purchase at Hayama Town Environmental Division.



Every Thursdays RECYCLABLE PLASTIC



◆ Please be sure to rinse off grime thoroughly and must be drained free of liquids.




plastic bags and Styrofoams.

Every 1st Wednesdays

OTHER PLASTIC AND RUBBER

Plastic, vinyl, polyethylene, and rubber items other than recyclable containers (i.e., rubber hose, rubber gloves, toys and CDs).

Please do not include "recyclable plastic containers."



Household Garbage Collection Procedures at Resources Collection Hut

Isshikidai Area

How to Properly Dispose Resources

©Containers labeled with resource categories are placed in Resources Hut.

Place resources in the designated container as labeled.

OPlace resources directly in the containers not in bags.



Fabric materials only (Leather materials are

• Be sure to place them in transparent or

clear bottles Colored bottles

6. NEWSPAPERS

Bundle with string in

a criss-cross.

Items collected at RESOURCES COLLECTION HUT

1. ALUMINUM CANS

Rinse and crush before disposing.



7. BOOKS AND MAGAZINES

Including notebooks and comics. Bundle with string in a criss-cross.



8. CORRUGATED

CARDBOARD

2. STEEL CANS

disposing.

Rinse and crush before

COOKING OIL

Pour oil into a plastic bottles and place caps securely.

12. USED



◆Be sure to wrap with paper or cloth if pieces are broken and have



3. OTHER METALS

PAPER

cards etc.

Objects containing metal such

Disassemble and separate other non-

9. OTHER RECYCLABLE

Copier papers, envelopes, post

or bundle them using string.

14. HAZARDOUS

WASTE

◆Be sure to place them in a paper bags

Spray cans, cassette cylinders, dispos-

able lighters, light bulbs, fluorescent

metal materials as much as possible.

as aluminum foil, umbrella rib.



4. METAL **COOKWARES**

when disposing kitchen knifves.

Kitchen knives, kettles, pans

◆Be sure to wrap with paper or clothes

10. CLOTHES

15. PET BOTTLES

classified as combustibles).

semi-transparent bags.

Rinse and crush before disposing.

Caps and labels must be disposed

as "recyclable plastic containers".

Colored ones must be disposed as.

"recyclable plastic containers".

5. PAPER CARTONS Rinse, cut open, drv, and tie,



16. DRY-CELL

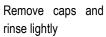
BATTERIES

◆ Also separately

collected at Town

Hall and Library.

11. GLASS BOTTLES





◆Place properly in the container as labeled "clear", "brown", and "other colored"

17. SMALL **APPLIANCES**



Calculators. hair-drvers. clocks, watches etc.





Refer to Garbage and Recycling Guide, pp14, "34 town's designated recyclable items."

Every Wednesdays

1. YARD DEBRIS

Must be properly prepared for collection. Branches must be trimmed to 10cm in diameter and 50cm long and bundled with string. Leaves, grass clippings, etc. must be placed in plastic bags (no box or hemp bag is allowed). Do not mix with other garbage.



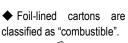
Items collected at RESOURCES COLLECTION I

Environment Division, Hayama Town Office



046-876-1111

M





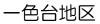
April.2024

Monthly Collection Schedule

Sunday	Monday	1	Tuesday		Wednesday		Thursday		Friday	Saturday
	1	2		3	Individual Other Plastic	4		5		6
7	8	9	Individual Combustible	10		11	Individual Recyclable Plastic Containers	12	Individual Combustible	13
14	15	16		17	Resources Yard Debris	18		19		20
21	22	23		24		25		26		27
28	29	30			Only plar	nts ca	n be brought		he Clean Cer reservation i	

May.2024

Monthly Collection Schedule



Sunday	Monday	Tuesday	Wednesday	Thursday	Friday	Saturday
			1 Individual Other Plastic Resources Yard Debris	2	3	4
5	6	7	8	9 Individual Recyclable Plastic Containers	10 Individual Combustible	11
12	13	14 Individual Combustible	15 Resources Yard Debris	16	17	18
19	20	21	22	23	24	25
26	27	28	29	30	31	

June.2024

Monthly Collection Schedule



Sunday	Monday		Tuesday	We	ednesday		Thursday		Friday	Saturday
										1
2	3	4		Ot	dividual ther Plastic	6		7		8
9	10	11	Individual Combustible	12	Resources	13	Individual Recyclable Plastic Containers	14	Individual Combustible	15
16	17	18		19	Yard Debris	20	E	21		22
23 30	24	25		26		27		28		29

July.2024

Monthly Collection Schedule



Sunday	Monday		Tuesday	V	Vednesday		Thursday		Friday	Saturday
	1	2			Individual Other Plastic	4		5		6
7	8	9	Individual Combustible	10		11	Individual Recyclable Plastic Containers	12	Individual Combustible	13
14	15	16		17	Resources Yard Debris	18	E	19		20
21	22	23		24	<i>μ</i> σοδ	25		26		27
28	29	30		31		НА	ZARDOUS WASTE	dispos fluores	cans, cassette able lighters, lig scent lamps and ometers with me	

August.2024

Monthly Collection Schedule

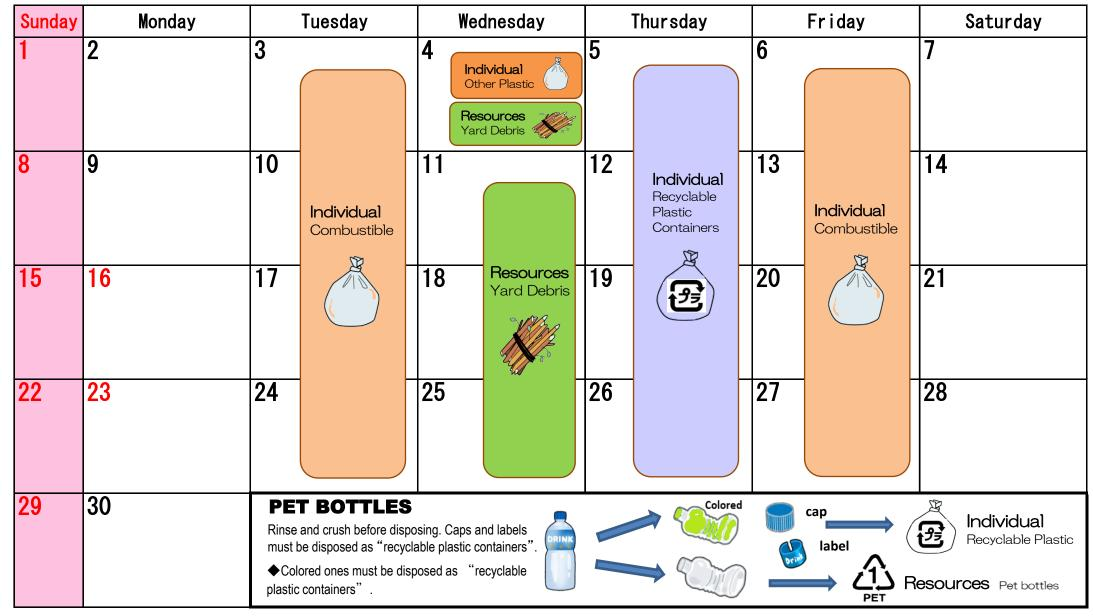
Sunday	Monday	Tuesday	Wednesday		Thursday		Friday	Saturday
				1		2		3
4	5	6	7 Individual Other Plastic C Resources Yard Debris	8	Individual Recyclable Plastic Containers	9	Individual Combustible	10
11	12	13 Individual Combustible	14	15	F	16		17
18	19	20	21 Resources Yard Debris	22		23		24
25	26	27	28	29		30		31



September.2024


Monthly Collection Schedule





October.2024

Monthly Collection Schedule



Sunday	Monday		Tuesday	V	Vednesday		Thursday		Friday	Saturday
		1			Individual Other Plastic	3		4		5
6	7	8	Individua1 Combustible	9		10	Individual Recyclable Plastic Containers	11	Individual Combustible	12
13	14	15		16	Resources Yard Debris	17		18		19
20	21	22		23	2400 ° ° ° °	24		25		26
27	28	29		30		31		clea	r sottles	Colored bottles

November.2024

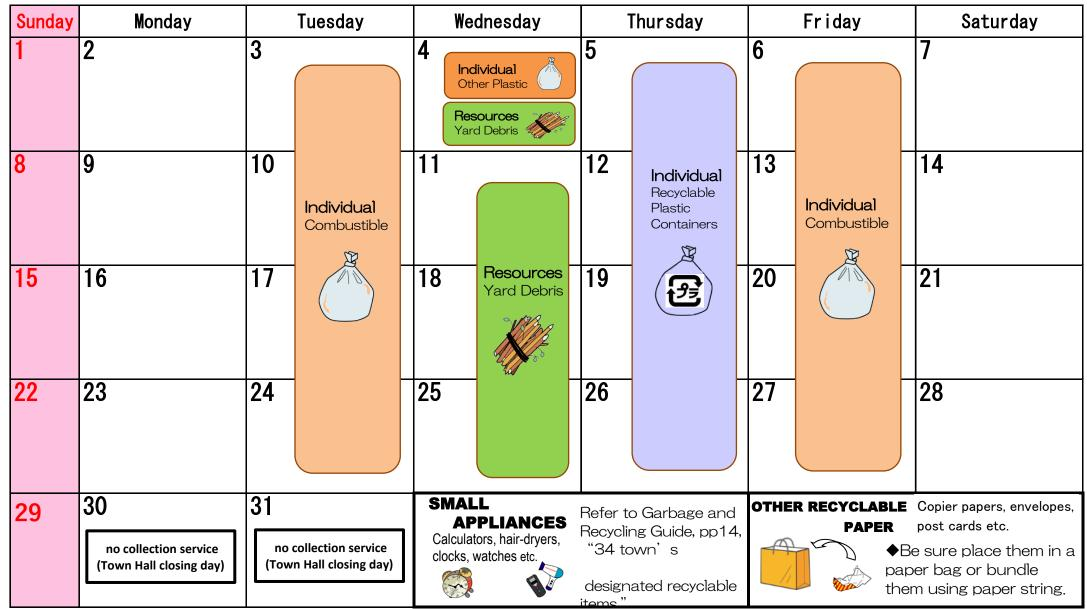
Monthly Collection Schedule



Sunday	Monday		Tuesday	W	ednesday		Thursday		Friday	Saturday
								1		2
3	4	5			esources ard Debris	7		8	Individual Combustible -	9
10	11	12	Individual Combustible	13		14	Individual Recyclable Plastic Containers	15		16
17	18	19		20	Resources Yard Debris	21	3	22		23
24	25	26		27		28		29		30

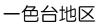
December.2024

Monthly Collection Schedule



January.2025

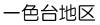
Monthly Collection Schedule



Sunday	Monday	Tuesday	Wednesday	Thursday	Friday	Saturday
	There is temporary colle Please be careful.	ction only this month.	no collection service (Town Hall closing day)	2 no collection service (Town Hall closing day)	3 no collection service (Town Hall closing day)	4
5	6	7	8 (Temporary collection) Individua Other Plastic and Rubber Resources Yard Debris	9	10	11
12	13	14 Individual Combustible	15 Resources	16 Individual Recyclable Plastic Containers	17 Individual Combustible	18
19	20	21	22 Yard Debris	23	24	25
26	27	28	29	30	31	

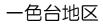
February.2025

Monthly Collection Schedule



Sunday	Monday	Tuesday	Wednesday	Thursday	Friday	Saturday
	Thank you	for your coop	eration			1
2	3	4	5 Individual Other Plastic Resources Yard Debris	6	7	8
9	10	11 Individual Combustible	12 Resources	13 Individual Recyclable Plastic Containers	14 Individual Combustible	15
16	17	18	19 Yard Debris	20	21	22
23	24	25	26	27	28	

March.2025



Monthly Collection Schedule

Sunday	I	londay	Tuesday	Wednesday	Thursday	Friday	Saturday
						1	2
				<u> </u>			
3	4	Gar	bage co	llection	schedu	le of M	arch
10				t been f			
10	11						
			anuary			_	
17	18	We'	Il inforr	n you so	oon whe	en it' s f	ixed.
24	25						
31							